License Applications by Type		O4 EV 0000/00	00 EV 0000/00	O2 EV 0000/00	O4 EV 0000/00	Total EV 0000/00	T-4-1 FV 0004 (00
	D- : ;	Q1, FY 2022/23	Q2, FY 2022/23	Q3, FY 2022/23	Q4, FY 2022/23	Total FY 2022/23	Total FY 2021/22
Optometrist Exam	Received	54	53	146	63	316	338
	Approved	48	20	168	57	293	323
Optometrist License	Received	56	24	38	141	259	287
	Approved	183	50	25	159	417	314
Optometrist Renewal	Received	1232	1229	1455	1639	5555	4055
•	Approved	941	903	944	1062	3850	3638
	.	Q1, FY 2022/23	Q2, FY 2022/23	Q3, FY 2022/23	Q4, FY 2022/23	Total FY 2022/23	Total FY 2021/22
Statement of Licensure License	Received	114	85	108	104	411	435
	Approved	109	76	103	94	382	387
Statement of Licensure Renewal	Received	282	226	275	364	1147	812
	Approved	148	105	144	149	546	526
		Q1, FY 2022/23	Q2, FY 2022/23	Q3, FY 2022/23	Q4, FY 2022/23	Total FY 2022/23	Total FY 2021/22
Fictitious Name Permit License	Received	23	28	60	40	151	163
	Approved	6	66	89	46	207	80
Fictitious Name Permit Renewal	Received	11	1079	275	26	1391	1540
rictitious Name remit Nemewai	Approved	10	773	144	31	958	1402
		Q1, FY 2022/23	Q2, FY 2022/23	Q3, FY 2022/23	Q4, FY 2022/23	Total FY 2022/23	Total FY 2021/22
Registered Dispensing Optician License	Received	14	26	18	24	82	85
	Approved	15	11	11	14	51	83
Registered Dispensing Optician Renewal	Received	165	141	210	221	737	663
	Approved	120	88	154	104	466	606
11 - A P. C - 1 T							
License Applications by Type		Q1, FY 2022/23	Q2, FY 2022/23	Q3, FY 2022/23	Q4, FY 2022/23	Total FY 2022/23	Total FY 2021/22
Registered Spectacle Lens Dispenser License	Received	114	100	107	108	429	398
	Approved	105	94	83	116	398	380
Registered Spectacle Lens Dispenser Renewal	Received	500	79	531	560	1670	1691
	Approved	292	79	290	323	984	1385
	Q1, FY 2022/23	Q2, FY 2022/23	Q3, FY 2022/23	Q4, FY 2022/23	Total FY 2022/23	Total FY 2021/22	
Registered Contact Lens Dispenser License	Received	57	42	36	57	192	151
	Approved	44	40	35	53	172	142
D : (10 1 11	Received	181	221	232	203	837	624
Registered Contact Lens Dispenser Renewal	Approved	117	133	150	124	524	497
		Q1, FY 2022/23	Q2, FY 2022/23	Q3, FY 2022/23	Q4, FY 2022/23	Total FY 2022/23	Total FY 2021/22
Nonresident Contact Lens Seller License	Received	2	0	1	0	3	1
	Approved	3	3	0	1	7	1
	Received	1	7	2	2	12	9
				_		_	9
Nonresident Contact Lens Seller Renewal	Approved	1	4	2	0	7	9
Nonresident Contact Lens Seller Renewal	Approved				-	·	Ť
	Approved Received	1 Q1, FY 2022/23 380	4 Q2, FY 2022/23 305	2 Q3, FY 2022/23 368	Q4, FY 2022/23	7 Total FY 2022/23 1527	9 Total FY 2021/22
Nonresident Contact Lens Seller Renewal Total Initial Applications	Received	Q1, FY 2022/23 380	Q2, FY 2022/23 305	Q3, FY 2022/23 368	Q4, FY 2022/23 474	Total FY 2022/23 1527	Total FY 2021/22
		Q1, FY 2022/23	Q2, FY 2022/23	Q3, FY 2022/23	Q4, FY 2022/23	Total FY 2022/23	Total FY 2021/22

	License Status										
License Type	Current ¹	Current Inactive ²	Military Active	Delinquent ³	Cancelled ⁴	Retired	Voluntary Surrender ⁵	Surrender ⁵	Revoked ⁵	Deceased	Total
Optometrist (OPT)	7,757	348	5	724	5,642	105	30	5	45	663	15,324
Statement of Licensure (SOL)	1,575	-	-	732	7,070	-	1	0	1	6	9,385
Fictitious Name Permit (FNP)	1,504	-	-	243	2,747	-	0	0	1	0	4,495
Registered Dispensing Optician (RDO)	1,156	-	-	165	3,643	-	0	1	3	2	4,970
Registered Spectacle Lens Dispenser (SLD)	3,230	-	0	790	5,843	-	1	8	35	31	9,938
Registered Contact Lens Dispenser (CLD)	1,291	-	0	276	1,723	-	1	2	11	10	3,314
Nonresident Contact Lens Seller (NCLS)	22	-	-	3	19	-	0	0	0	0	44
Total	16,535	348	5	2,933	26,687	105	33	16	96	712	47,470

Data as of June 30, 2023

¹Current & Active - Can Practice

²Current & Inactive - Not Practicing

³Delinquent - Expired 3 years or less

⁴Cancelled - Expired more than 3 years (OPT, SLD, CLD)

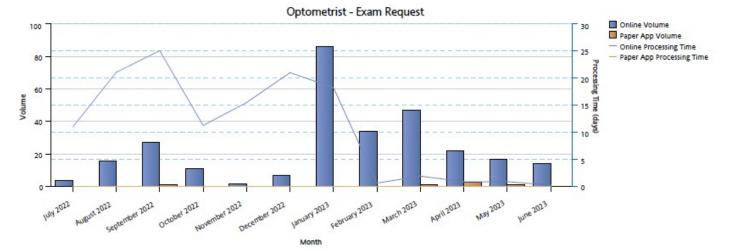
⁵Voluntary Surrender, Surrender, and Revoked are Disciplinary Actions

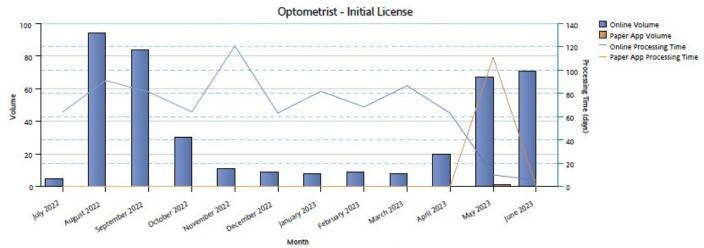


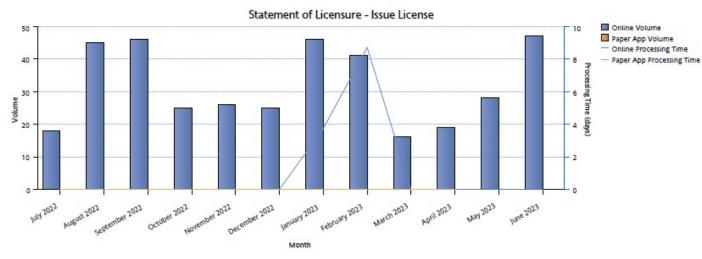
CALIFORNIA DEPARTMENT OF CONSUMER AFFAIRS BREEZE SYSTEM Licensing Application Volume and Processing Time Monthly Trend

Fiscal Year 2023

DEPARTMENT OF CONSUMER AFFAIRS



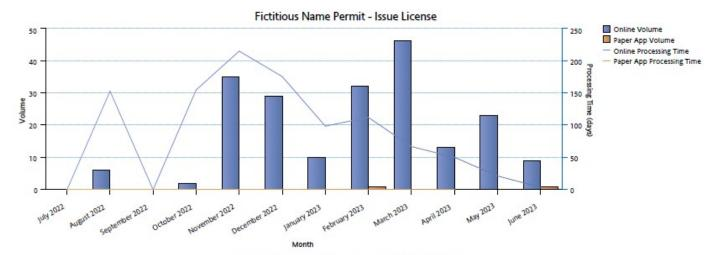


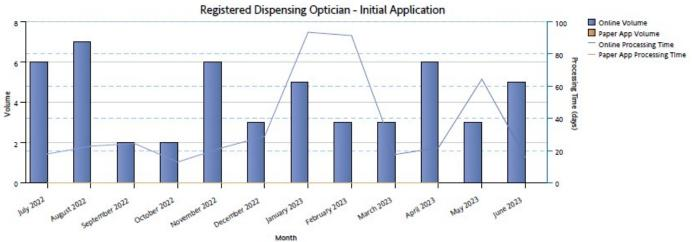


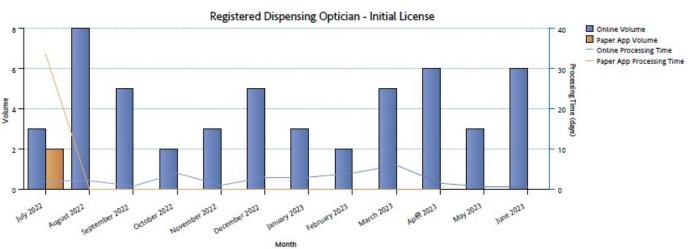


CALIFORNIA DEPARTMENT OF CONSUMER AFFAIRS BREEZE SYSTEM Licensing Application Volume and Processing Time Monthly Trend Fiscal Year 2023





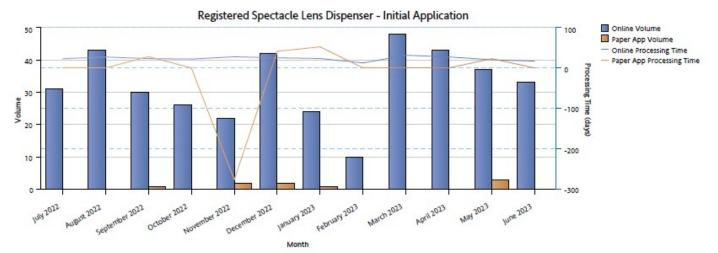


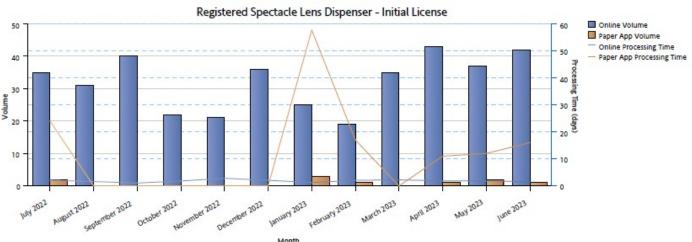


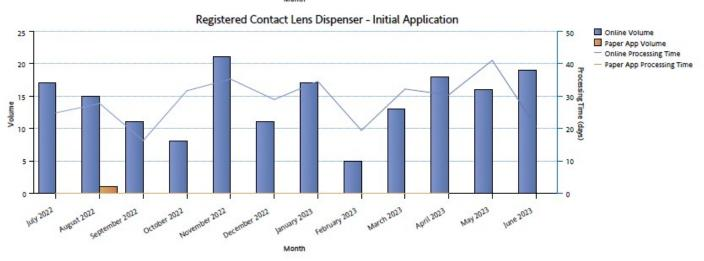


CALIFORNIA DEPARTMENT OF CONSUMER AFFAIRS BREEZE SYSTEM Licensing Application Volume and Processing Time Monthly Trend Fiscal Year 2023









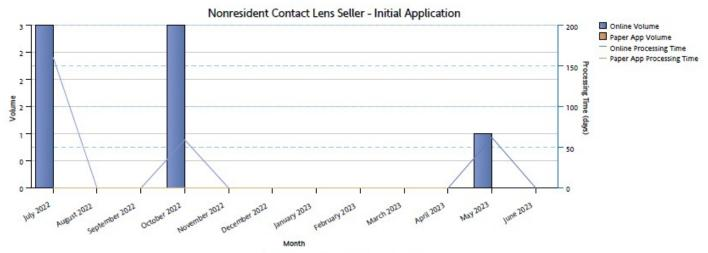


CALIFORNIA DEPARTMENT OF CONSUMER AFFAIRS BREEZE SYSTEM Licensing Application Volume and Processing Time Monthly Trend

Fiscal Year 2023

DEPARTMENT OF CONSUMER AFFAIRS



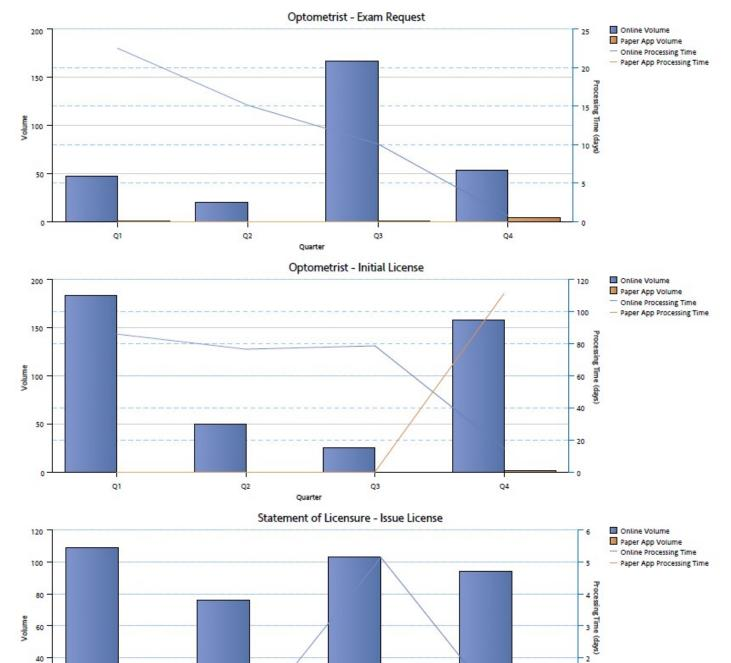






CALIFORNIA DEPARTMENT OF CONSUMER AFFAIRS BREEZE SYSTEM Licensing Application Volume and Processing Time Quarterly Trend Fiscal Year 2023





Q1

Q2

Quarter

20

0

Q3

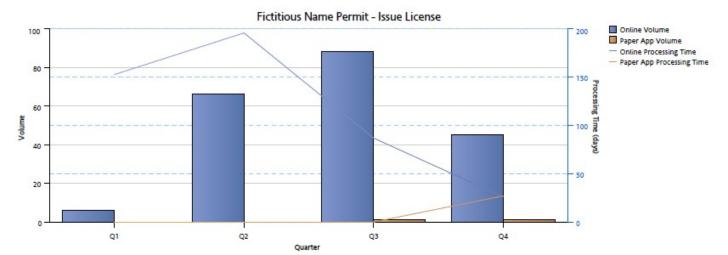
Q4

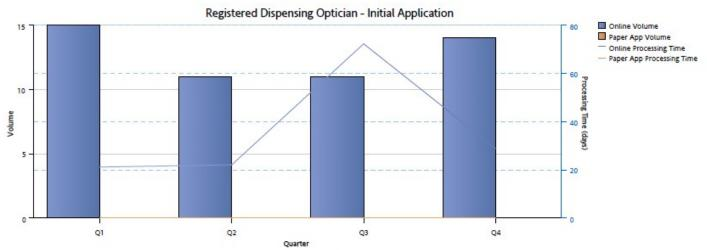


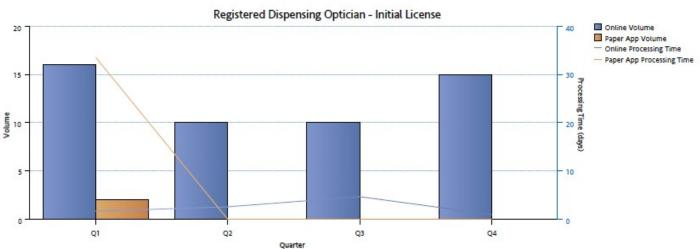
CALIFORNIA DEPARTMENT OF CONSUMER AFFAIRS BREEZE SYSTEM Licensing Application Volume and Processing Time

Licensing Application Volume and Processing Time Quarterly Trend Fiscal Year 2023







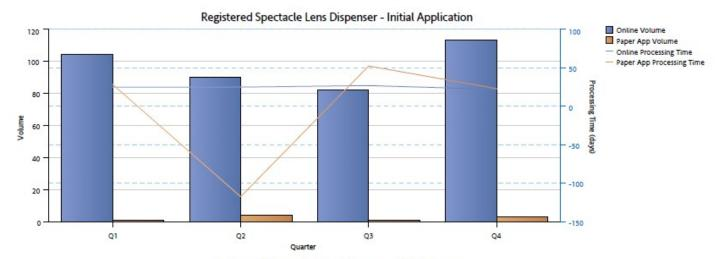


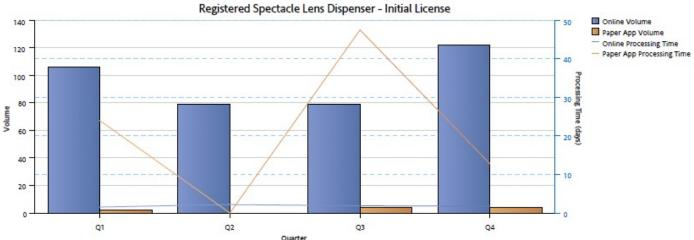


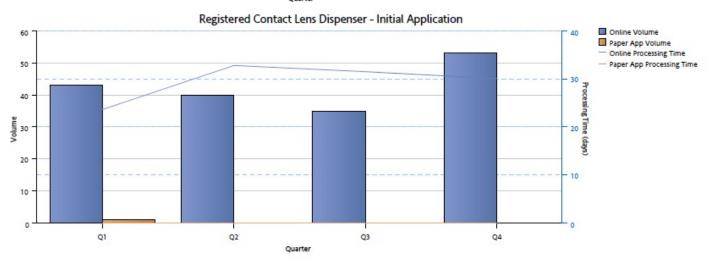
CALIFORNIA DEPARTMENT OF CONSUMER AFFAIRS BREEZE SYSTEM Licensing Application Volume and Processing Time Quarterly Trend

Fiscal Year 2023











CALIFORNIA DEPARTMENT OF CONSUMER AFFAIRS BREEZE SYSTEM Licensing Application Volume and Processing Time Quarterly Trend Fiscal Year 2023



