

CALIFORNIA DEPARTMENT OF CONSUMER AFFAIRS BREEZE SYSTEM

Licensing Population Statistics License Population as of 02/14/2022



License Status (20-45)

License Type	20 - Current	21 - CurrentInactive	22 - CurrTmp FamSupp	28 - Military- Active	31 - Fam Supp Susp	32 - Fam Supp Dend	45 - Delinquent
Optometrist	12	9					18
Optometrist-DPA	95	76					129
Optometrist-TLG	4,227	80		1			237
Optometrist-TPA	1,386	89					255
Optometrist-TPG	935	6					73
Optometrist-TPL	919	52		2	1		97
Statement of Licensure	1,430						702
Fictitious Name Permit	1,255						402
Registered Dispensing Optician	1,134						354
Registered Spectacle Lens Dispenser	3,012		2		4	1	1,230
Registered Contact Lens Dispenser	1,179				1		382
Nonresident Contact Lens Seller	17						2





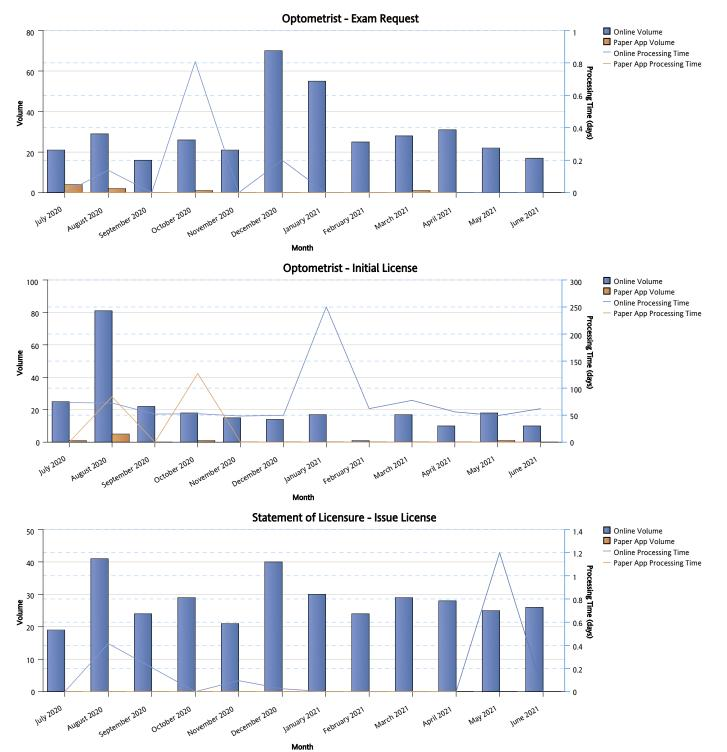
STATE OF CALIFORNIA

DEPARTMENT OF CONSUMER AFFAIRS

LT - Transaction Description	Online Volume	Average Online Processing Time	Paper App Volume	Average Paper App Processing Time
Optometrist - Exam Request	361	0	8	0
Optometrist - Initial License	248	76	8	68
Statement of Licensure - Issue License	336	0	0	
Fictitious Name Permit - Issue License	86	49	3	66
Registered Dispensing Optician - Initial Application	13	209	0	
Registered Dispensing Optician - Initial License	10	9	0	
Registered Spectacle Lens Dispenser - Initial Application	253	10	10	102
Registered Spectacle Lens Dispenser - Initial License	232	10	2	225
Registered Contact Lens Dispenser - Initial Application	68	57	0	
Registered Contact Lens Dispenser - Initial License	63	15	0	

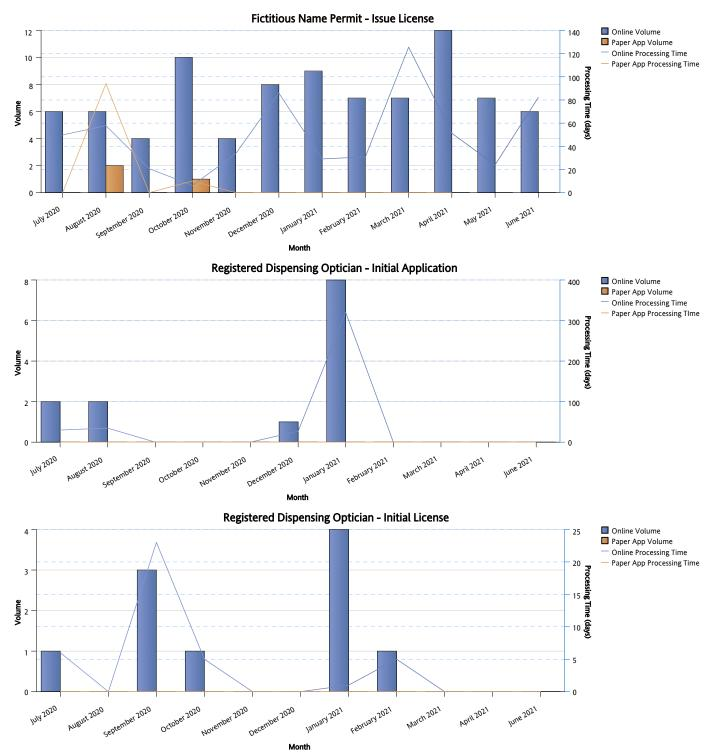






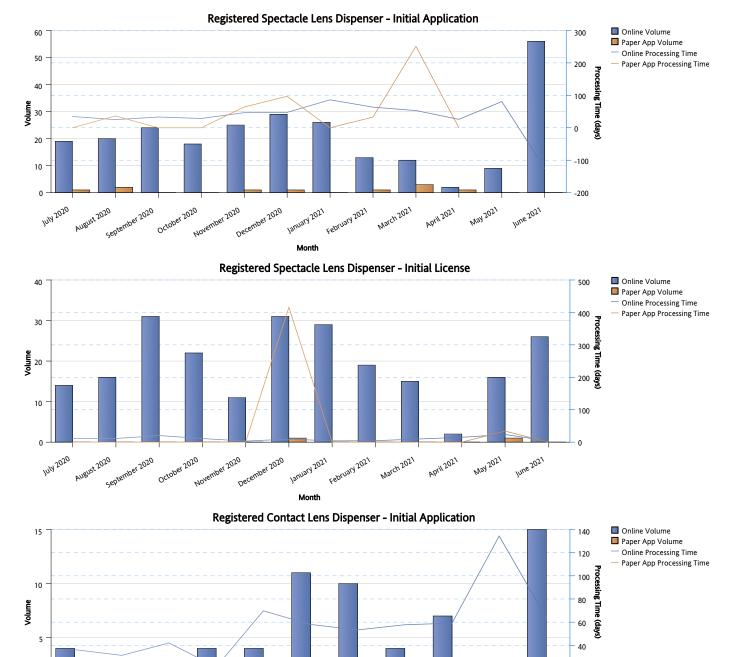












July 2020

February 2021

March 2021

November 2020

October 2020

December 2020

January 2021

Month

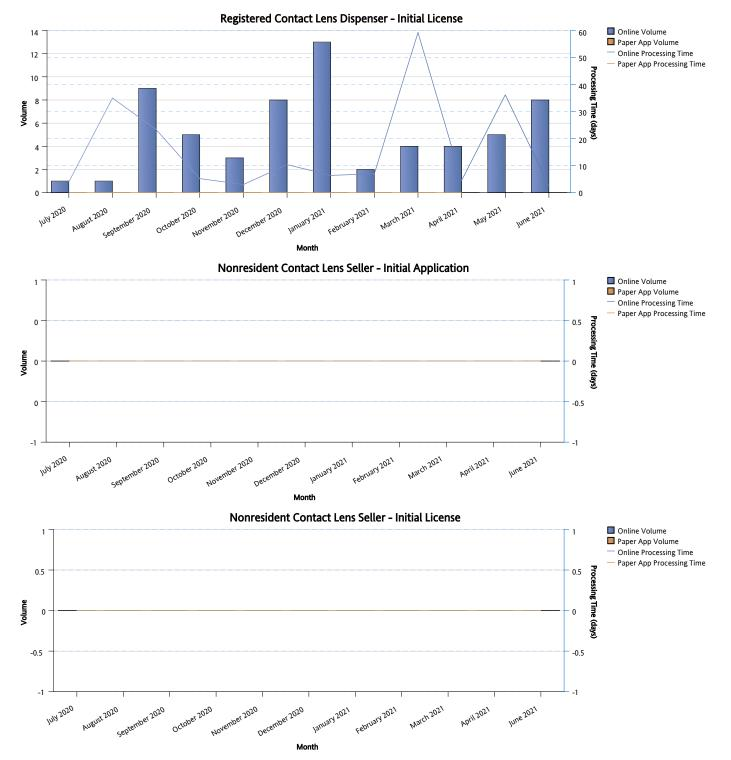
20

June 2021

April 2021

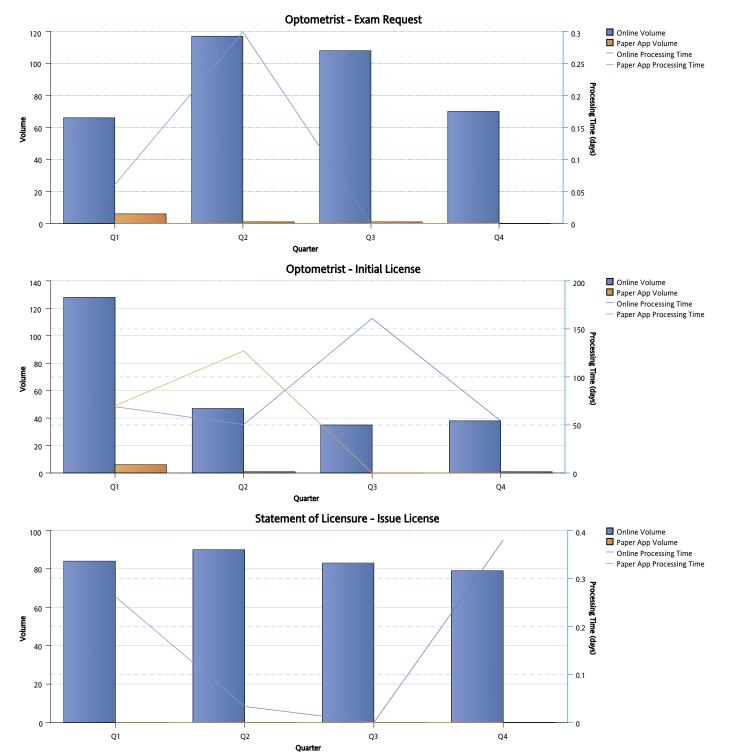






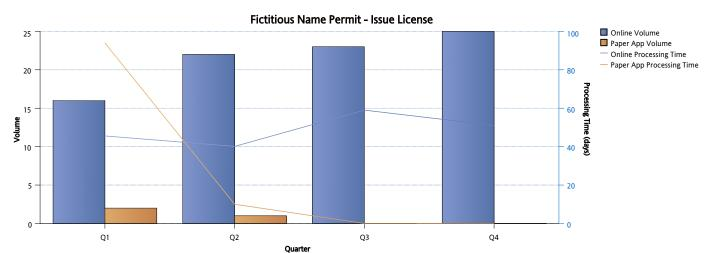


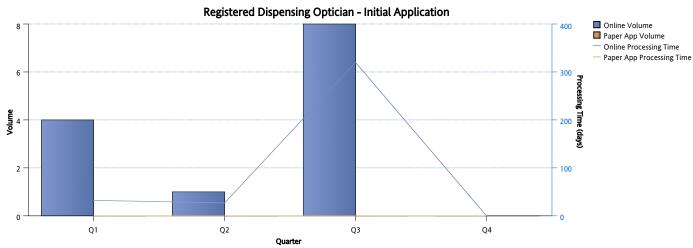


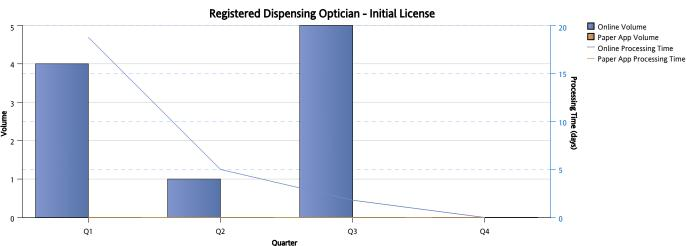






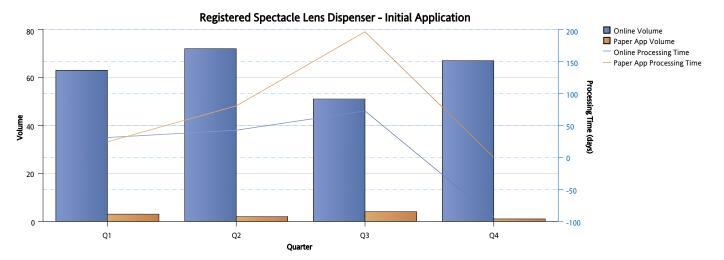


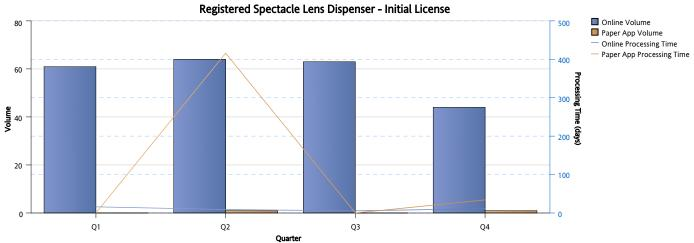


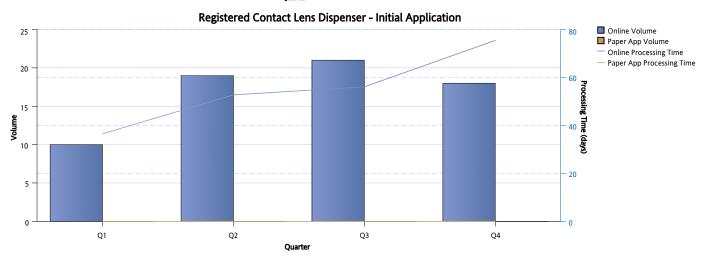






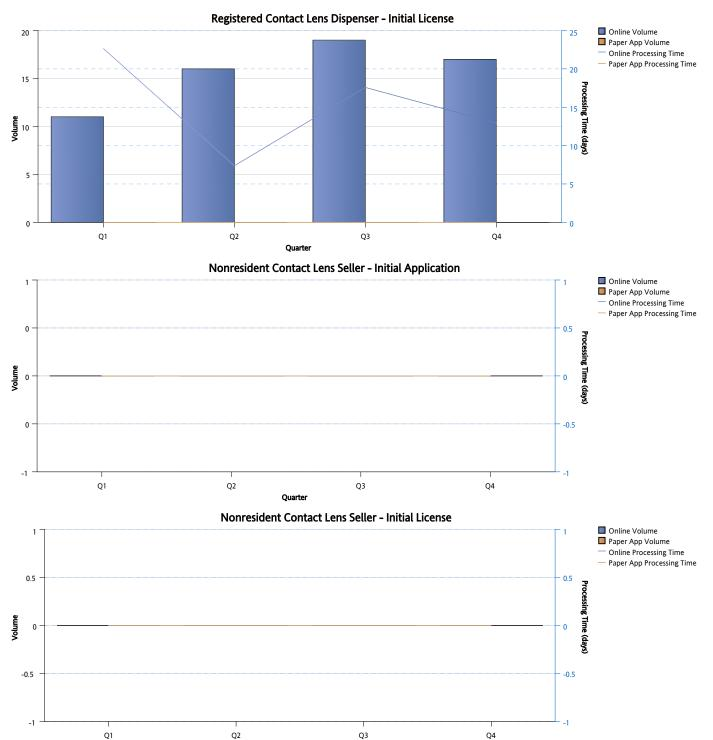












Quarter